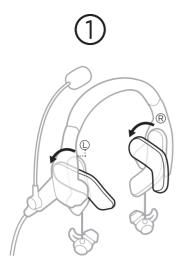
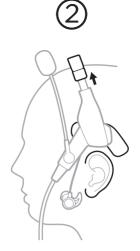


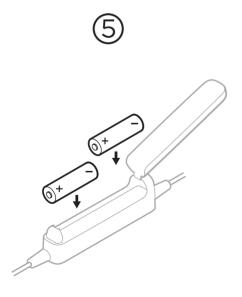
Please read and keep all safety and use instructions.



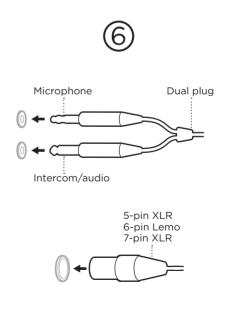
- A. Locate the left ① and right ® icons on the headband to orient the headset properly.
- B. Rotate the side pads into position.



- A. Place the headset on your head.
- B. Adjust the headband so the side pads rest above your ears.

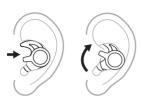


Insert the AA batteries (2) into the control module.



Insert the aircraft connector into the aircraft control panel.



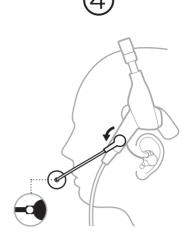




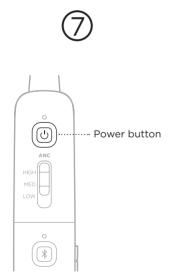


B. Tilt the earbuds back, and tuck the wing under the ear ridge until the fit is secure.

**NOTE:** Medium tips are attached. Refer to the owner's guide for more information on proper fit.



Adjust the microphone so it is 0.5" (12.7 mm) from your lips and the white surface is facing your mouth.



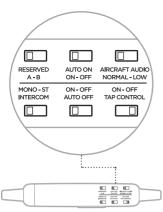
On the control module, press the Power button  $\dot{\bigcirc}$ .

**NOTE:** For Dual plug only. For 5-pin XLR, 6-pin Lemo, and 7-pin XLR, the headset powers on automatically when connected to aircraft power.





Connect your mobile device.



## **Operation switches**

Reserved For future use.

Auto on Power on automatically when connected

to aircraft power.

Aircraft audio Set sensitivity/volume of intercom audio.

Intercom Process audio as mono or stereo.

Auto off Power off automatically after 3 to 45

minutes of inactivity.

Tap Control Enable Tap Control interaction.



## **Acoustic Noise Cancelling™ functions**

High Maximum quiet and noise cancellation across the entire spectrum.

Best signal to noise ratio for radio and intercom communications.

Medium Optimized mode for quieter aircraft.

Low Best for interpersonal communication outside of the intercom.

**NOTE:** To set noise cancellation to Low on a single earbud, set the Tap Control switch to On, and firmly double-tap the earbud.

## Bluetooth® audio priority

Mute When an intercom signal is detected, mobile device audio is

temporarily muted until intercom audio ceases.

Mix When an intercom signal is detected, mobile device audio is mixed

with intercom audio.

Off Only intercom audio is active. *Bluetooth* functionality is disabled.

To enhance your headset experience, download the Bose® Connect app.







## global.Bose.com/Support/ProFlight





ዖጰጳ





